

# The Newest Player in the Most Prolific Lithium-Producing District in the World.





#### **DISCLAIMER**

The information in this presentation includes certain "forward-looking statements" under applicable Canadian securities legislation.

Forward-looking statements are necessarily based upon a number of estimates and assumptions that, while considered reasonable, are subject to known and unknown risks, uncertainties, and other factors, which may cause the actual results and future events to differ materially from those expressed or implied by such forward-looking statements. All statements that address future plans, activities, events or developments that the Company believes, expects or anticipates will or may occur are forward-looking information. There can be no assurance that such statements will prove to be accurate, as actual results and future events could differ materially from those anticipated in such statements. Accordingly, readers should not place undue reliance on forward-looking statements. The Company disclaims any intention or obligation to update or revise any forward-looking statements, whether as a result of new information, future events or otherwise, except as required by law. To the extent permitted by law, NOA Lithium Brines accepts no responsibility or liability for any losses or damages of any kind arising out of the use of any information contained in this presentation. Potential investors should make their own enquiries in relation to any investment decisions.

David O'Connor P. Geo, is the Company's designated Qualified Person for this presentation within the meaning of National Instrument 43-101 Standards of Disclosure for Mineral Projects. Mr. O'Connor has reviewed and validated that the information contained herein is accurate.

#### **INVESTMENT** HIGHLIGHTS





NOA is the newest player in the most prolific lithium-producing district in the world:
The Lithium Triangle.
NOA is listed in the TSX-V under the ticker symbol NOAL.



Lithium salars are

among the world's
highest-grade,
lowest-costs
operations. NOA
controls a substantial
land package of
140,000+ hectares, all
in the mining-friendly
Salta Province
of Argentina.



NOA's portfolio

positions at three prospective salars:
Rio Grande (Flagship),
Arizaro, and Salinas
Grandes. NOA's focus is currently Rio Grande,
where the company
has a drilling
campaign underway.



Key players in the region include
Arcadium, Lithium
Americas, Ganfeng,
SQM, Albemarle,
POSCO, Rio Tinto,
Eramet, Pluspetrol,
Galan, Argosy, Lithium
Chile, Alpha Lithium
and Lake Resources.



## THE PLACE TO BE FOR LITHIUM

Salars in the triangle are among the highest-grade, lowest cost operations in the world.

Argentine legal regime regulates Li as any other mineral. Li concessions granted to private parties, there are no limits on concessions, production or exports as seen in neighboring countries (e.g. Chile).

Significant presence of multi-billion-dollar Chinese, Korean, Australian, European, American companies in the Triangle.

Several of largest Argentinian oil & gas companies moving aggressively into Li as well, e.g. YPF and Pluspetrol.



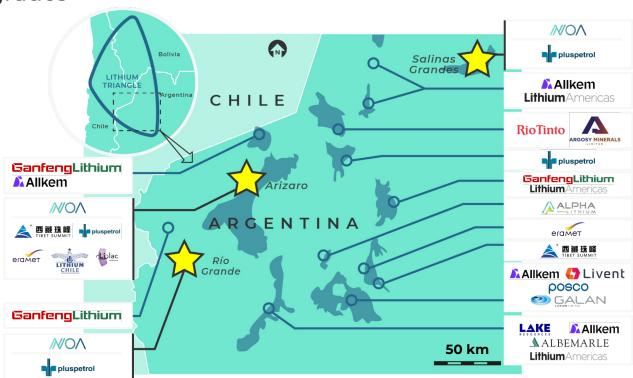


## THE LITHIUM TRIANGLE,

Home to NOA's projects, holds the world's best lithium resources in terms of costs & grades

## NOA'S THREE MAJOR SALARS:

- √ Rio Grande (37k ha)
- √ Arizaro (78k ha)
- √ Salinas Grandes (10k ha)



#### **EXPERIENCED** LEADERSHIP

Founded and Led by a Team With Significant Previous Success Specifically in the Region, both in Lithium & Other Metals.



#### **EXECUTIVE CHAIRMAN**

- Argentina-based mining lawyer, 30+ years
- Was local board member of Barrick, Pan American, Northern Orion, and Penoles
- Co-founder & former Executive Chairman & current Director at AbraSilver
- VP / Board member at Minera Exar (LAC/Ganfeng)



#### **CEO & DIRECTOR**

- Argentina-based engineer. MBA 30+ years.
- Served as CEO of Minera Exar and as President of South American Operations of Lithium Americas.
- Former Board member of Lithium Americas and Minera Exar.
- Prior to his executive roles, he accumulated 25+ years of experience at Techint E&C, the largest construction company in Argentina.



#### **Board & Management**

Have Significant Industry Experience















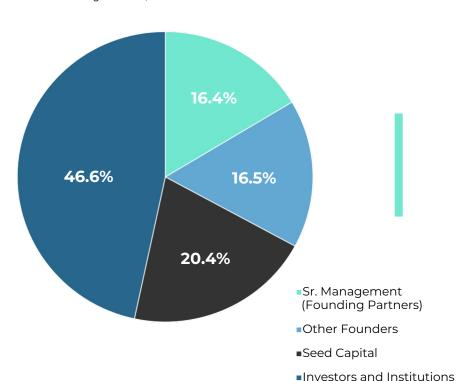




## **CAPITAL** STRUCTURE



\*All financial figures in C\$



Total Shares Out	~124M
Management and Founders Ownership	~33%
Warrants out (\$0.2/0.5/0.6/sh)	87.7M
Warrants held by Mgmt/Founders	~40%
Options out (\$0.5/sh)	5.7M
Market cap (\$0.30/sh)(as of Feb 2024)	\$35.6M



#### **ALLUVIAL PROPERTIES ANALOGS**

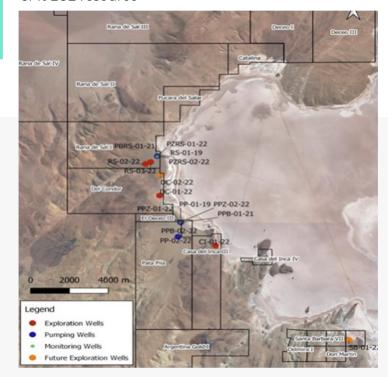
#### **ARENA MINERALS**

All claims in PG basin Acquired by LAC for \$311M, <1Mt Target was 1Mt LCE



#### **GALAN LITHIUM**


All claims in HMW basin ~\$200M market cap 6Mt LCE resource





# RÍO GRANDE

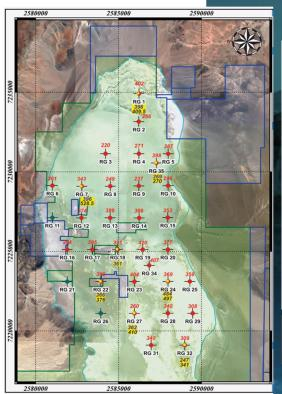
- ~37,000 ha in and around the salar; one of the largest claimholders on salar along with Pluspetrol
- Significant existing data geoelectric studies, surface sampling & drilling
- Huge potential for growth (less than 15% of the properties explored)
- Initial Drilling Campaign completed on schedule
- Maiden Resource and 43-101 updated February 2024



#### HISTORIC DRILLING

\*From Pluspetrol's N43-101 Report

- ~Several of the prospective surface and diamond drill hole samples analyzed in LSC's report are right at NOA properties' border limits
- Maximum depth drilled todate is 50-100 m and most of these intercepts are +350 mg/L Li
- Previously estimated resource in Pluspetrol properties ~ 2.2 Mt @ 370 mg/l (covers ~14k ha)



- NOA projects
- Pluspetrol projects
- 2017 Twin Holes
- ■2011 ADY Drill Hole
- Packer Samples
- 2011 Drill Hole Lithium Assav

Assay Value - Li (mg/l)

362 2017 Twin Hole Lithium

Average 0m - 50m - Li (mg/l)

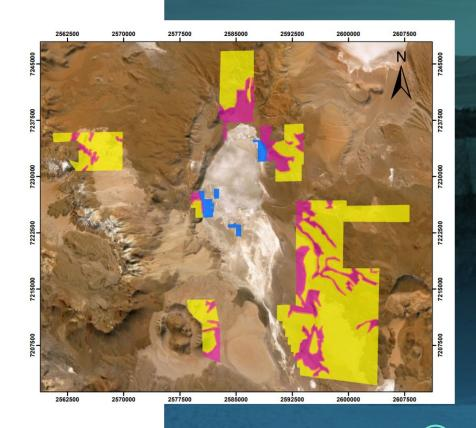
- 410 Average 50m 100m Li (mg/l)
  - Surface salar





#### **EXPLORATION POTENTIAL**

- Drilling + geophysics + geomorphology allows used for initial estimation of high-potential areas
- Blue areas are "confirmed potential" in the salar core, sitting inside an existing resource, or drilled by NOA) [5k ha]
- Pink areas are high potential in broader salar (alluvials) [10k ha]
- 2.2Mt LCE Resource (Pluspetrol) was hosted on 14k ha of salar & assuming only the top 100 m from surface

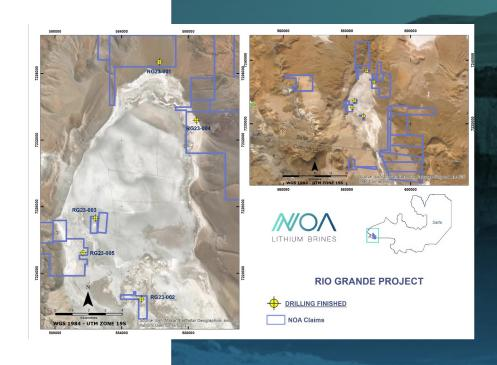




#### **DRILL & DEVELOPMENT PLAN**

## INITIAL DRILLING CAMPAIGN INCLUDED:

- 5 holes (~600 m each) (4 considered in Maiden Resource)
- Packer sampling of brine during drilling (density electrical conductivity, total dissolved solids, pH, temperature)
- Brine samples for full geochemical analyses, including multi-element assays
- Core tested for physical properties, e.g. recovery, drainable porosity





#### **DRILL RESULTS**

#### **HOLE #1:**

- ~230 m of Li brine
- 71 m of avg 433 mg/l Li starting at 101 m
- 158 m of avg 773 mg/l Li starting at 311 m
- Max grade of 925 mg/l

#### **HOLE #2:**

- ~300 m of Li brine
- 158 m of avg 440 mg/l Li starting at 17 m
- 149 m of avg 485 mg/l Li starting at 317 m
- Max grade of 556 mg/l

#### **HOLE #3:**

- +500 m of Li brine
- **508 m of avg 526 mg/l Li** starting at 15 m
- Max Grade of 785 mg/l

#### **HOLE #4:**

- ~400 m of Li brine
- 400 m of avg 619 mg/l Li starting at 2.5 m
- Max Grade of 794 mg/l



#### **RIO GRANDE RESOURCE ESTIMATE**

- 4 holes (~600 m each)
- Maiden resource of approx. 2.3 M tons LCE (M&I + I)
- M&I: 1.9M tons LCE Inferred: 0.4M tons LCE
- High concentration lithium: Avg. 612 mg/l
- High potential to grow: Only 12% of the properties has been drilled (approx. 4,400 ha of the 37,000 ha. NOAL's properties)
- Additional resource may be added through areal expansion drilling

Total Summary	Brine volume (m³)	Avg Li (mg/L)	In Situ Li (tonnes)	Li <sub>2</sub> CO <sub>3</sub> Equivalent (tonnes)
Measured	4.5E+08	621	278,000	1,478,000
Indicated	1.4E+08	585	83,000	441,000
Measured + Indicated	5.9E+08	612	361,000	1,919,000
Inferred	1.1E+08	610	70,000	371,000
Total Resource	7.0E+08	612	431,000	2,290,000





Recent M&A transactions valuation: CAD\$150-200M per 1 MT LCE.

## High Concentration Projects +700mg/l

 Salar del Hombre Muerto (Livent, POSCO, Galan, Allkem (Galaxy), Lithium South)

## Mid-Range Concentration Projects +450-700mg/l

- Cauchari-Olaroz (Ganfeng, Lithium Americas, Allkem)
- Pozuelos-Pastos Grandes (Ganfeng)

## Low Concentration Projects\* +200-400mg/l

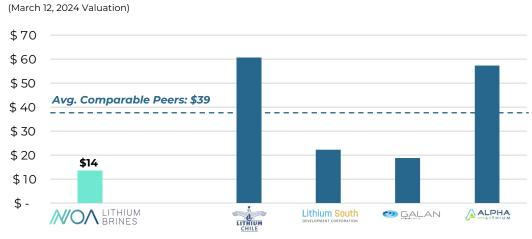
- Rincon (Rio Tinto, Argosy, Argentina Lithium & Energy)
- **Tollillar** (Alpha Lithium)
- Kachi (Lake Resources)

\*Low concentration projects will require DLE process



NOAL is well position amongst comparable peers in the region with a high potential upside

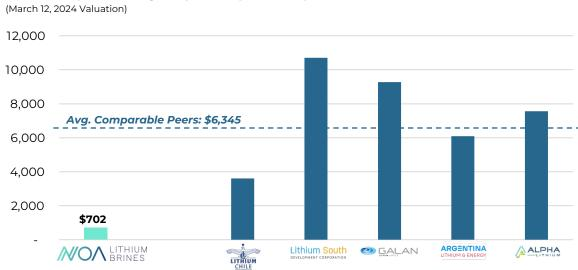
#### Market Cap to Resource Multiple US\$/Tonne LCE (M&I Only)





NOAL is well position amongst comparable peers in the region with a high potential upside

#### Market Cap to Mining Properties (Hectares) US\$/Ha.








## ARIZARO

NOAL: TSX-V



# **ARIZARO**

- One of the least explored salars in Argentina; NOA has ~78,000 ha at the salar
- Next to Lithium Chile's already explored claims (w/ >500 mg/L Li at depth)
- Other companies on salar:
   Pluspetrol, Eramet, Tibet
   Summit, Hanaq
- Close to Arizaro railway station + good road access
- Geophysics completed (2023)
- Next steps Initial drill program (2024)



## **VALUATION FOR ARIZARO CLAIMS**

	REMSA Public Tenders									
Company	Date	Price	Ha.	Price per Ha.	Other commitments					
Lilac	oct. 2021	\$12,000,000	6,000	\$2,000	Investment: \$5,150,000					
Ganfeng (Area I)	ago. 2023	\$4,416,814	2,969	\$1,488	NSR: 2.1%. Social commitment: \$200,000					
Ganfeng (Area II)	ago. 2023	\$8,510,525	5,244	\$1,623	NSR: 2.1%. Social commitment: \$280,000					
Ganfeng (Area III)	ago. 2023	\$16,891,275	4,681	\$3,608	NSR: 2.1%. Social commitment: \$6,000,000					
Lithium Chile (Area IV)	ago. 2023	\$10,523,176	8,444	\$1,246	NSR: 8% (or 22% equity for REMSA). Social commitment: \$1,434,979					
Ganfeng (Area V)	ago. 2023	\$21,406,406	6,232	\$3,435	NSR: 2.1%. Social commitment: \$8,000,000					
Average				\$2,233						

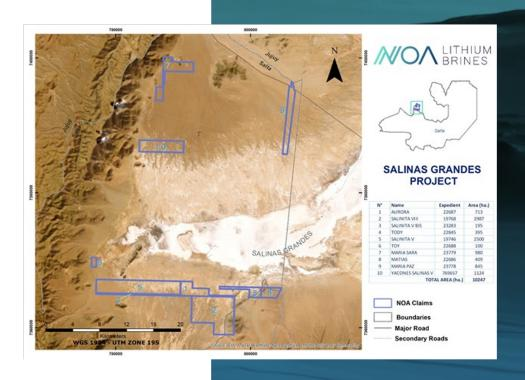
Public Companies in Arizaro Valuation (Feb 27, 2024)

Company	Li Price	Market Cap	Arizaro Ha.	Price per Ha.
Lithium Chile	\$14.000	\$107.000.000	29.245	\$3,658





- ▶ 10,200 ha in the alluvial /salar
- Surrounded by properties already explored by Orocobre (later LSC and now Pluspetrol)
- NI 43-101 report by LSC in 2013
- Excellent geophysics results in TEM and VES done by NOA
- Fully paved road access, 40 km from rail station
- Nearby Puna gas pipeline









#### **DRILLING CAMPAIGN**

Project	RIO GRANDE	ARIZARO	SALINAS GRANDES
Plan	<ul><li>Resource Expansion</li><li>Pumping Wells</li><li>Water Exploration</li></ul>	<ul><li>Develop the project with a partner</li><li>Maiden Resource</li></ul>	Maiden Resource
Description	<ul> <li>2-3 holes to expand resource on un-explored areas</li> <li>2-3 pumping holes next to existing wells</li> <li>1-2 water wells for industrial water</li> <li>Process Conceptual Design</li> </ul>	<ul> <li>Scheduled to start in 2024</li> <li>PI Financial engaged</li> <li>Cash-out/Earn-in approach</li> <li>Permits in Chascha Norte in place to start, rest during Q2/2024</li> </ul>	<ul> <li>Start drilling in Salinas Grandes properties</li> <li>Include 2-3 holes</li> <li>Permits already in place</li> </ul>
Timeframe	• 10-12 months	• Potentially in H1/2024	<ul> <li>Start once Rio Grande's campaign is completed</li> </ul>



# Appendix

Resource M+I @ 1.9M Tn LCE

				Li Carb \$14K	Li Carb \$23K	Li Carb \$42K	Li Carb \$52K	Li Carb \$14K	Li Carb \$23K	Li Carb \$42K	Li Carb \$52K	Li Carb \$14K	Li Carb \$23K	Li Carb \$42K	Li Carb \$52K
Company	Core Asset Ha	Resource (M+I)	Grade	Market Cap (Mar 11, 2024)	Market Cap (Oct 1, 2023)	Market Cap (Jul 1, 2023)	Market Cap (Mar 1, 2023)	US\$/Ha	US\$/Ha	US\$/Ha	US\$/Ha	US\$/kg LCE (M+I)	US\$/kg LCE (M+I)	US\$/kg LCE (M+I)	US\$/kg LCE (M+I)
Lithium Chile	29,245	1,737,000	278	\$ 105,400,000	\$ 96,375,820	\$ 131,385,812	\$ 130,599,070	3,604	3,295	4,493	4,466	61	55	76	75
Lithium South	3,287	1,583,000	736	\$ 35,200,000	\$ 29,965,077	\$ 35,104,718	\$ 35,104,718	10,709	9,116	10,680	10,680	22	19	22	22
Galan	11,600	5,723,000	880	\$ 107,448,052	\$ 134,170,130	\$ 201,828,571	\$ 261,918,442	9,263	11,566	17,399	22,579	19	23	35	46
Argosy Minerals (2)	2,794	245,120	325	\$ 153,430,000	\$ 155,031,997	\$ 369,340,933	\$ 601,888,928	54,914	55,487	132,191	215,422	626	632	1,507	2,455
Argentina L & E (1)	5,200	-	300	\$ 31,670,000	\$ 54,089,380	\$ 21,741,292	\$ 31,002,449	6,090	10,402	4,181	5,962				
Alphalithium	27,500	3,626,000	232	\$ 207,800,000	\$ 180,353,680	\$ 176,800,000	\$ 137,904,000	7,556	6,558	6,429	5,015	57	50	49	38
							AVG AVG excl. Argosy	8,049.48 6,345.25	8,162.99 6,442.03	11,757.48 7,377.92	15,050.58 7,764.07	49.63 38.48	50.33 39.07	72.49 44.74	92.80 47.09
NOAL (3)	37,000	1,919,000	610	\$ 25,984,879				702			-	14			
Multipliers vs avg P	iplier based eers (Value Mult eers (Value	d on Ha excl A e per Ha.) ciplier based o	on Ha>	\$ 234,774,156 9.04 \$ 297,830,833 11.46 \$ 73,845,382 2.84 \$ 95,242,983	\$ 238,355,128 9.17 \$ 302,030,556 11.62 \$ 74,971,734 2.89 \$ 96,586,008	\$ 272,983,061 10.51 \$ 435,026,864 16.74 \$ 85,863,533 3.30 \$ 139,116,745	11.06 \$ 556,871,518 21.43 \$ 90,357,450 3.48								
	Multiplier	based on Re	source>	3.67	3.72	5.35	6.85								

#### ONLY 12% of the 37,000 Ha have been explored.

Above valuation does not include any value for Arizaro (78,000 ha) and Salinas Grandes (10,200 Ha.)

#### All Values in US\$

(1) Argentina Lithium & Energy; Signed an offtake Agreement with Stellantis: \$ 90M for 19.9% of the Company

(2) Partially in production

(3) Does not include properties in Arizaro and Salinas Grandes (approx 90,000 ha)

(4) acquired by Tecpetrol @ C\$1.48/share



# TRANSACTION VALUATION FOR BRINE PROJECTS ARGENTINA

Recent M&A transactions valuation: CAD\$100-200M per 1 MT LCE, at an average 402 mg/Li. NOA: >2MT LCE from initial exploration in only 1 out of 3 projects, at 612 mg/Li.

Date	Asset	Seller	Buyer	Prop. Size (ha)	Resource (mt)	Resource Grade	\$CAD (M)
2023- Oct	Tolillar	Alpha Lithium	Tecpetrol	28,030	4.3	215	281
2023- Jan	Pastos Grandes	Arena	LAC	11,000	0.6	460	400
2022- Oct	Pozuelos/ P Grandes	Litica	Ganfeng	13,000	7.6	465	1300
2022- Mar	Rincón	Rincon	Rio Tinto	83,000	8.2	250	1200
2022- Jan	Pastos Grandes	Millenial	LAC	25,000	4.9	439	550
2021- Nov	Ratones/ Centenario	Eramet	Tsinghshan	22,500	7.1	350	975
2021- Oct	Tres Quebradas	NEO Lithium	Zijing	35,000	6.1	635	950
Average:				31,076	5.5	402	808



